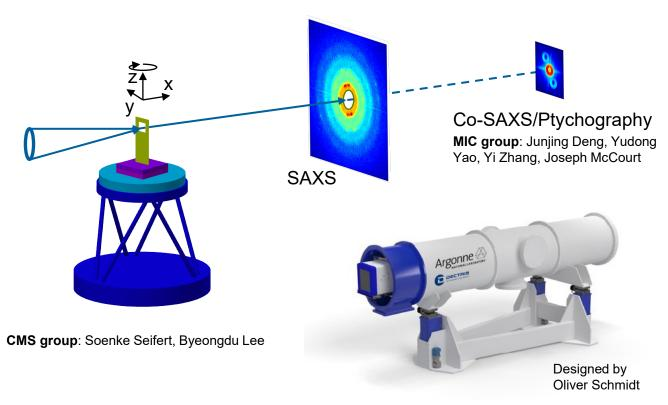
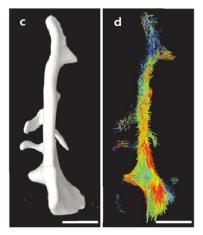




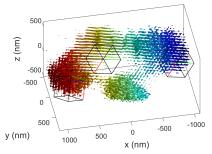


SMALL/WIDE ANGLE X-RAY SCATTERING





SAXS Tomography Liebi, M., et al., Nature, 2015. **527**(7578): p. 349-352




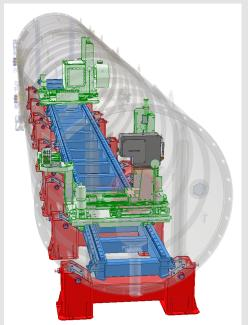
Ptychography/SAXS
Zheng et al. ACSnano
2023, 17:15999




12-ID-C/D SAXS BEAMLINE

March 2023





12-ID-E HIGH RESOLUTION SAXS BEAMLINE



Fabricated by AVS Tech Rep: Oliver Schmidt, Jonathan Knopp CMS group members: Soenke Seifert, Alexis Quental, Chuck Kurtz, Xiaobing Zuo





Installation:
APS: Robert Winarski, Clay White, Riggers, Survey, and Techs.
Floor coordinators, ESH, and so on.
AVS US, AVS Spain, and Stevens

