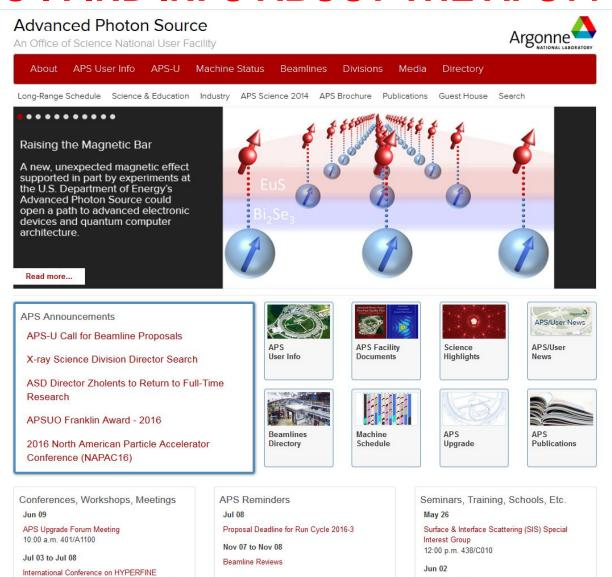






RICK FENNERAPS Communications Manager

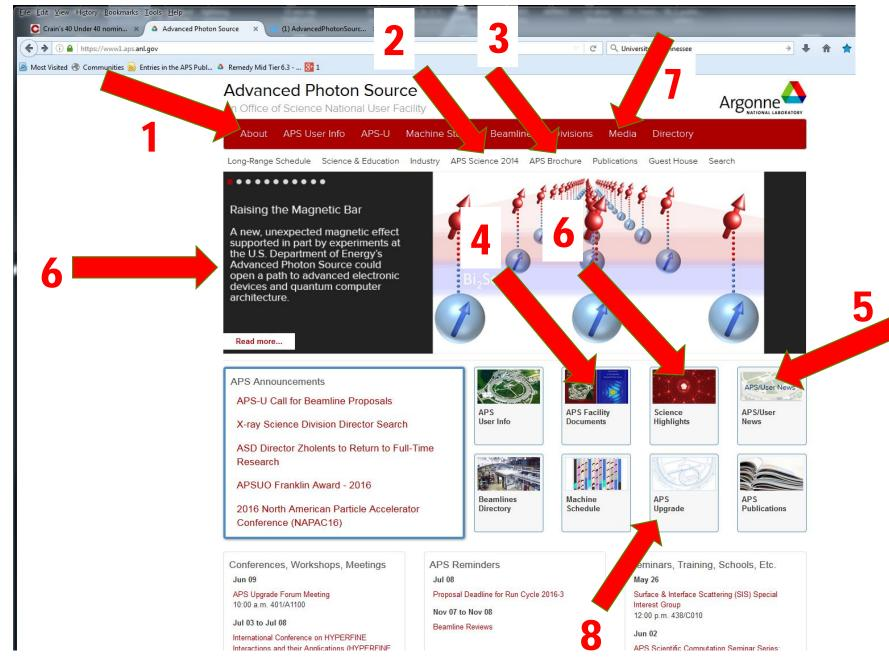
HELP!!! WHERE DO I FIND INFO ABOUT THE APS????





APS Scientific Computation Seminar Series:

Interactions and their Applications (HYPERFINE









Long-Range Schedule Science & Education Industry APS Science 2014 APS Brochure Publications Guest House Search

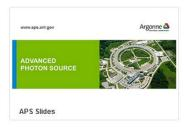
Media Center





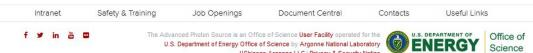














COMING SOON:

FAST FACTS

TOP ~10 SCIENTIFIC ACHIEVEMENTS

NEW ATRIUM EXHIBIT



Comments, questions, corrections, or <u>suggestions</u>:

apsinfo@aps.anl.gov



BACK-UP





54% PSC Survey Response Rate

272 out of 501 PSC staff responded to the climate survey for a response rate of 54%

	Response Rate
Lab Overall	59%
PSC	54%
ASD	37%
AES	48%
XSD	50%
APS Upgrade and Directorate Office	60%
Union	24%*

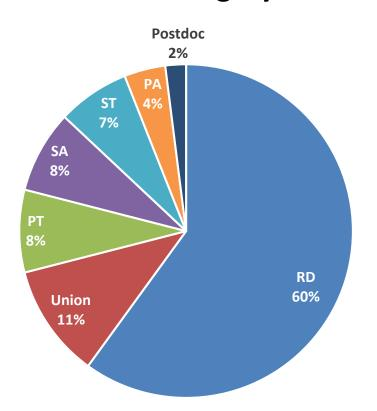


^{*} Response rate for union is lab overall. Division of union respondents not known.

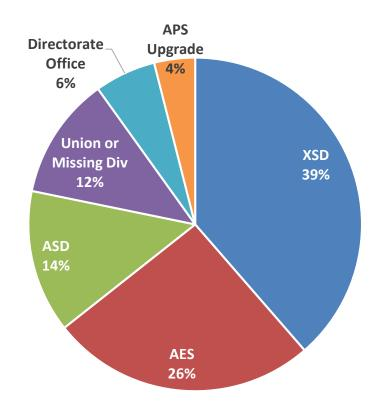


PSC Respondents: Job Category and Division

Job Category



Division

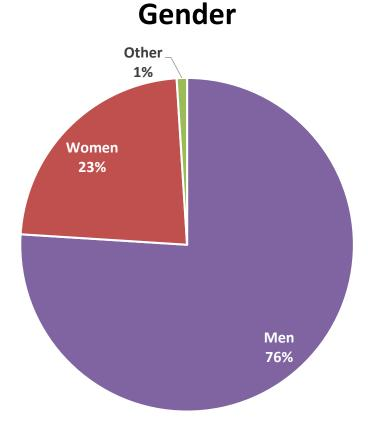






PSC Respondents: Gender and Race/Ethnicity

espondents. Gender and Nace/Ethinicity



Race/Ethnicity

