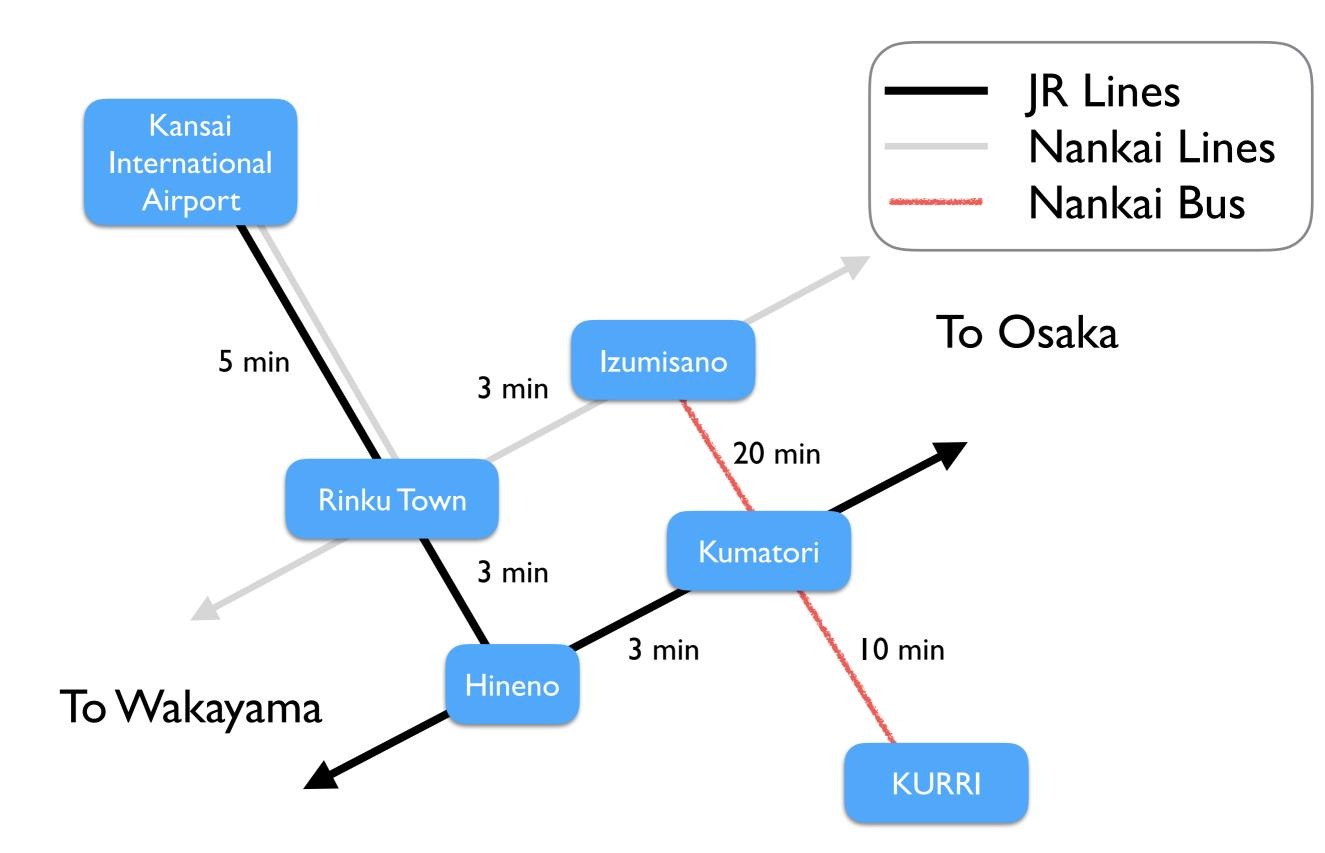
Transportation to/from KURRI

Contents

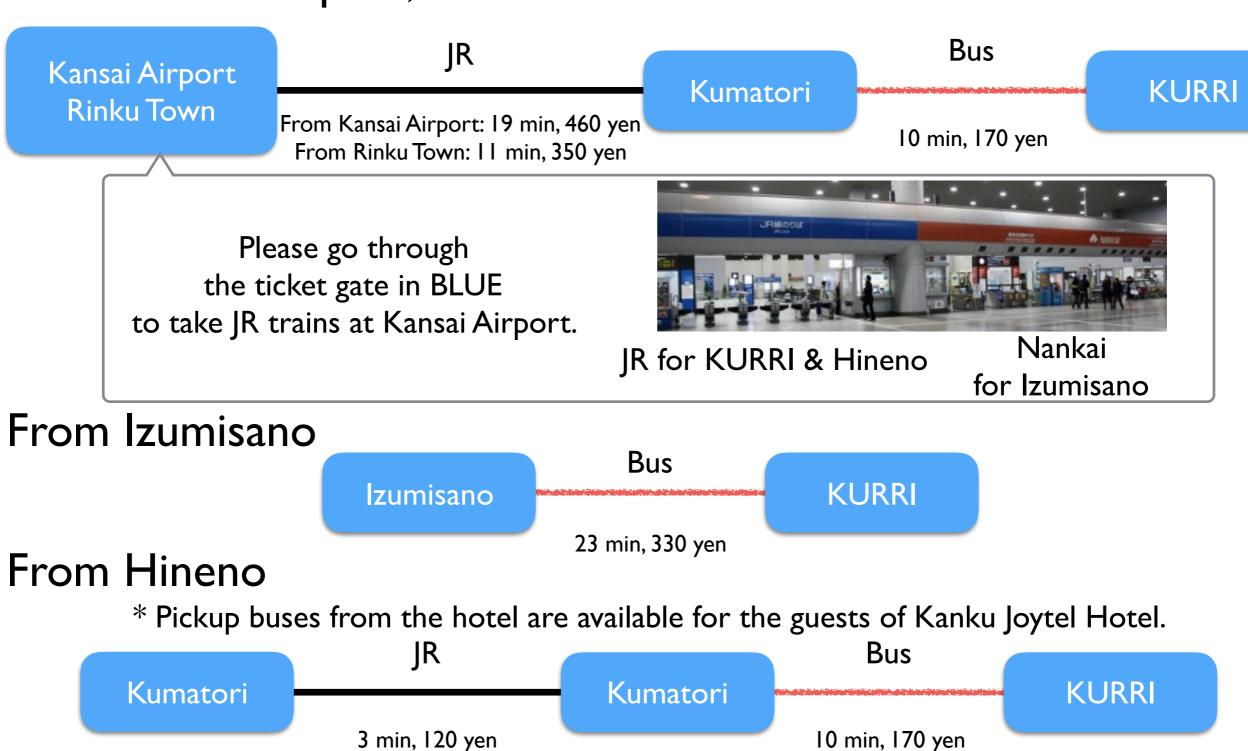
- Location
- Access to KURRI
- Route Map
- Bus Terminal at Kumatori Station & Izumisano Station
- How to Find Buses to KURRI
- Time Tables
- How to Get on a Bus (by IC cards, by cash)
- Tips to Use Buses
- Useful Japanese Sentences for Bus-ride

Location



Access to KURRI

From Kansai Airport, Rinku Town



Route Map



Bus Terminal at Kumatori Station



Link to Google Map

Ask anyone in the queue at the bus stop for help, as many staff members at KURRI also get on the same bus to come to the institute, especially in the morning.

Bus Terminal at Izumisano Station



Time Table from Kumatori Station to KURRI

Kumatori Station ~ KURRI : 170 yen, 6 minutes

Monday - Friday

5	6	7	8	9	10	11	12	13	14	15	16	17	18	19	20	21	22	23	24	
	32	3	0	8	6	6	6	6	6	6	6	8	11	11	11	10	9			
		24	1	35	35	35	35	35	35	35	35	35	31	31	31	31	26			
			10								56	53	45	45	54	45	52			
			13																	
			20																	
			24																	
			39								Bold:Stops at KURRI (170 yen)									
			45								Small:Not available for KURRI									

Saturday and Sunday

5	6	7	8	9	10	11	12	13	14	15	16	17	18	19	20	21	22	23	24
		2	2	6	6	6	6	6	6	6	6	6	13	13	14	14	10		
		42	18	35	35	35	35	35	35	35	35	22	36	36	36	34			
			19									52	52	52	52	52			
			25																
			26																
			32																
						Bold:Stops at KURRI (170 yen)													
						Small:Saturday only. These buses don't stop at KURRI.													

Time Table from Izumisano Station to KURRI

Izumisano Station ~ KURRI: 330 yen, 23 minutes

Monday - Friday

5	6	7	8	9	10	11	12	13	14	15	16	17	18	19	20	21	22	23	24
	45	44		18	18	18	18	18	18	18	18	18	28	28	15	15			
		56										36							
											All buses stop at KURRI (330 yen)								

Saturday and Sunday

5	6	7	8	9	10	11	12	13	14	15	16	17	18	19	20	21	22	23	24	
		25	2	18	18	18	18	18	18	18	18	5	35	35	20					
												35			58					
											All buses stop at KURRI (330 yen)									

Time Table from KURRI

KURRI ~ Kumatori Station : 170 yen, 6 minutes KURRI ~ Izumisano Station : 330 yen, 23 minutes

Mon. ~ Fri.

5	6	7	8	9	10	11	12	13	14	15	16	17	18	19	20	21	22	23	24
	20	4	5	18	25	25	25	25	23	23	23	35	7	35	27	31			
	35	16	25	47	47	47	47	47	47	49	37	47	40	57	57	56			
	56	25	44								57		57						
		46	59																
								Black:For Kumatori Station											
								Magenta:For Izumisano Station via Kumatori Station											

Sat. & Sun.

5	6	7	8	9	10	11	12	13	14	15	16	17	18	19	20	21	22	23	24
	42	1	6	18	25	25	25	25	25	25	25	30	36	5	5	37			
		26	39	47	47	47	47	47	47	47	47	59		36	25				
		46	56																
								Black:For Kumatori Station											
								Magenta:For Izumisano Station via Kumatori Station											

How to Find Buses to KURRI

Always Pay Attention to Bus No.





No. 43, 44, 89, 90 (From/For Izumisano) No. 43, 44, 89, 90, 91, 92, 94 (From/For Kumatori)

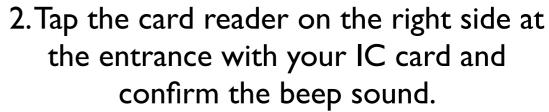
Do not take express services (number with character "急")!!


How to Get on a Bus by IC Cards

Major IC Cards (Suica, ICOCA, PiTaPa, PASMO etc.) are Accepted.

I. Get on the bus from the entrance.







(No need to take a ticket as bus stop you get on is recorded into your IC card automatically.)







4. Tap the card reader near the driver and confirm the beep sound. You can't top-up your card in the bus. Use ticket machines at JR or Nankai stations.

3. Push any button near you when the bus is approaching to your bus stop.

How to Get on a Bus by Cash

I. Get on the bus from the entrance.



2. Take a ticket from the machine. Your fare will be determined by the number on the ticket



(Ticket may not be issued at the starting bus stop. In that case, fare for the farthest distance is applied.)



Kumatori ~ KURRI :170 yen Izumisano ~ KURRI :330 yen

4. Find your fare from the table in the front, and put the exact amount of fare and your ticket into the box next to the driver.



3. Push any button near you when the bus is approaching to your bus stop.

Tips to Use Buses

- Ask the bus driver to inform you when the bus arrives at KURRI or your destination. Japanese sentences included in the last page of this pdf may help you since bus drivers generally don't speak English.
- Many KURRI staff members (researchers, students etc.) also use the same buses to commute. They are sure to help you.
- The ticket may not be issued at the starting bus stop as the highest fare is always applied to the passengers from the starting bus stop.
- Prepare small changes prior to getting on the bus. There is a money changer near the driver, but it accepts only 1000 yen bill, not larger bills (5000 yen, 10000 yen).
- IC cards accepted at local buses are: ICOCA, PiTaPa, Suica, PASMO, Kitaca, icsca, mamaca, TOICA, nimoca, SUGOCA, はやかけん, なっち
- You can't top-up your IC card in local buses. Use the ticket machines at train stations of JR and Nankai railways.
- JR pass and credit cards are not accepted at local buses around Osaka.

Useful Japanese Sentences

原子力研究所前に行くバスですか? (Does this bus go to KURRI?)

原子力研究所前に着いたら教えてください。 (Let me know when the bus arrives at KURRI.)

> 運賃はいくらですか? (How much is the fare?)